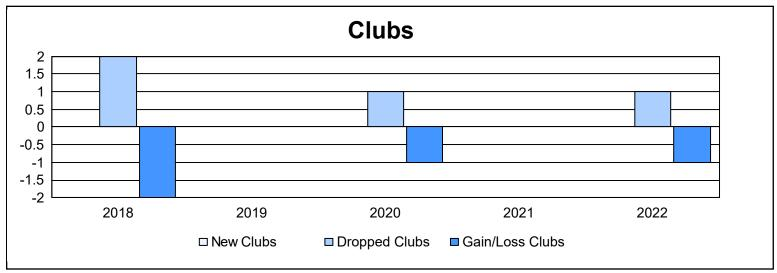
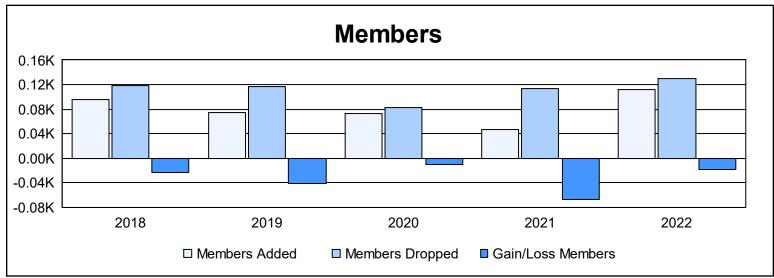
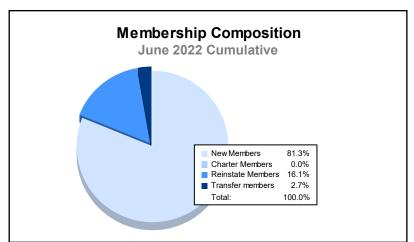
District 14 U

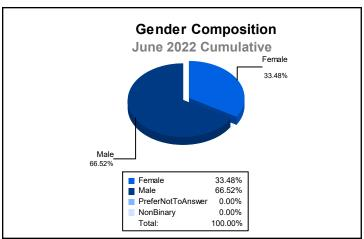
As of June 2022 Cumulative

Year	New Clubs	Dropped Clubs	Gain/ Loss Clubs	New Members	Charter Members	Reinstate Members	Transfer Members	Total Member Added	Total Members Dropped	Gain/ Loss Members
2017-2018	0	2	-2	80	1	4	11	96	119	-23
2018-2019	0	0	0	68	0	7	0	75	116	-41
2019-2020	0	1	-1	68	0	2	2	72	82	-10
2020-2021	0	0	0	34	0	8	4	46	113	-67
2021-2022	0	1	-1	91	0	18	3	112	130	-18
Average	0	1	-1	68	0	8	4	80	112	-32









MBR0065 Page 2 of 2 4/10/2023 8:11:49AM